SYSMEX Lighting the way with diagnostics

News Release

July 27, 2020 Sysmex Corporation

Sysmex Launches Lab Assay Service for Research on Cytokines Related to the Novel Coronavirus (SARS-CoV-2)

- Aiming to Monitor the Risk of Increasing Severity and Treatment Effects in Clinical Applications -

On July 1, 2020, Sysmex Corporation (HQ: Kobe, Japan; Chairman and CEO: Hisashi letsugu) began providing a lab assay service for research on cytokines, which have been suggested as a useful indicator in monitoring the risk of increasing severity and treatment effects for the novel coronavirus (SARS-CoV-2), which causes the novel coronavirus disease COVID-19. Sysmex plans to continue conducting R&D with a view to expanding target parameters for lab assay and providing reagents for research.

The majority of patients suffer only light symptoms from COVID-19, the infection that occurs when SARS-CoV-2 enters the body. However, many asymptomatic carriers exist, and among other patients the disease can rapidly grow more severe. In preparation for a predicted resurgence of COVID-19, an urgent need exists for efforts to establish diagnostic tests that cover the time period spanning from immediately after infection through to treatment and recovery. This calls for a testing method that accommodates clinical applications, such as the confirmation of initial diagnosis, confirmed diagnosis, risk of increasing severity, and confirmation of treatment effect, and that satisfies measurement parameters and measurement times (number of samples processed).

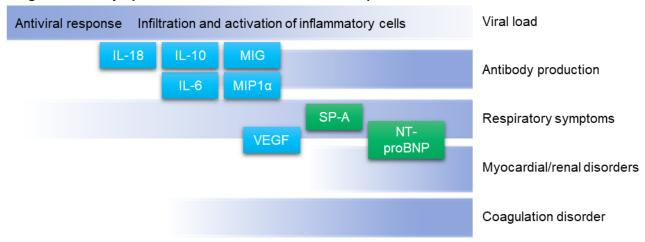
When a virus enters the body and attacks cells, those cells secrete immunoregulatory proteins called cytokines. By communicating the existence of the virus to immune cells, cytokines help immune cells to destroy cells infected by the virus. In some individuals, excessively active immune cells can begin attacking normal cells and tissues, which is known to injure the lungs and various other organs. In this process, large numbers of cytokines are released into the bloodstream in a phenomenon known as a cytokine storm. Cytokine storms are thought to be related to the increasing severity of COVID-19, and expectations are growing for the elucidation of this mechanism and the practical realization of clinical tests.

Against this backdrop, on July 1, 2020 Sysmex began providing "cytokine measurement for research," a cytokine lab assay service for research using the chemiluminescence enzyme immunoassay method. Targeting research institutions, universities, medical institutions and pharmaceutical companies, we will provide data that can be used to confirm testing methods suitable to such clinical applications as determining the risk of increasing severity and treatment effect, as well as data that can be used for vaccines, antiviral drugs and other drug discovery research. We will start by providing a lab assay service for research on the six cytokines most relevant to COVID-19. We will gradually expand the parameters and continue development with a view to providing reagents for research.

Through the provision of a lab assay service for research that leverages its proprietary measurement platforms and the technologies it possesses, Sysmex will continue promoting R&D toward the practical realization of biomarkers with high clinical value, working with customers to help achieve

advances in healthcare.

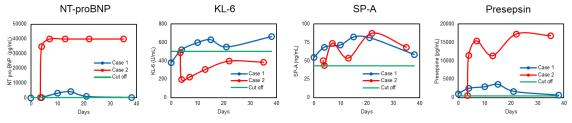
Progression of Symptoms after Infection and Relationships with Individual Parameters



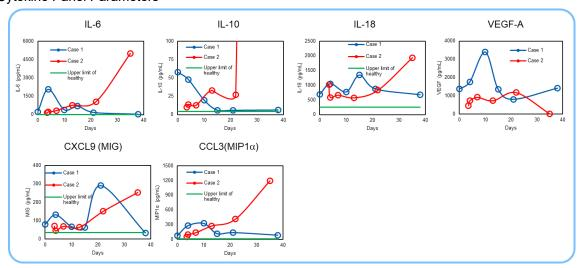
Examples of Cytokine Measurement Data Using the Chemiluminescence Enzyme Immunoassay Method

Individual cytokines are known to differ by patient and to change over time. Accordingly, gathering and analyzing more sample information is expected to help elucidate the status of cytokine storms and contribute to the development of clinically useful diagnostic and treatment technologies.

Existing Test Parameters²



Cytokine Panel Parameters



Service Overview

Name: Cytokine measurement for research

Parameters measured

IL-6:

In addition to infection and other acute inflammation, IL-6 is a representative proinflammatory cytokine that is deeply connected with the chronic immune disease mechanism.

IL-10:

This inflammation suppression cytokine is known to play a role in suppressing the Type 1 immune response³ to infections.

VEGF-A:

An important angiogenic factor, VEGF-A is produced during hypoxia. This cytokine acts on endothelial cells and promotes proliferation, the production of intracellular matrices and the acceleration of vascular permeability.

IL-18:

This pro-inflammatory cytokine is released when cells encounter high levels of stress due to virus infection, cancers, active oxygen or other factors.

CXCL9 (MIG):

This cytokine governs the Type 1 immune response. Produced by macrophages, epithelial cells and endothelial cells, it migrates to inflammation sites, such as Th1 cells, CD8T cells and certain macrophages.

CCL3 (MIP1a):

These cytokines are produced in response to inflammation from macrophages, fibroblasts, epithelial cells and vascular smooth muscle cells.

Target region: Japan

Terminology

- 1 Huang KJ, Su IJ, Theron M, et al. "An interferon-gamma-related cytokines storm in SARS patients." *J Med Virol*. 2005;75(2):185–194. doi:10.1002/jmv.20255
 - Woo PC, Tung ET, Chan KH, Lau CC, Lau SK, Yuen KY. "Cytokine profiles induced by the novel swine-origin influenza A/H1N1 virus: implications for treatment strategies." *J Infect Dis.* 2010;201(3):346 353. doi:10.1086/649785
- 2 Existing test parameters:

These refer to NT-proBNP, KL-6, SP-A and Presepsin.

3 Type 1 immune response (Type 1 immunity):

An immune response activated due to macrophages, etc. This response plays a role in defense against viral infection.